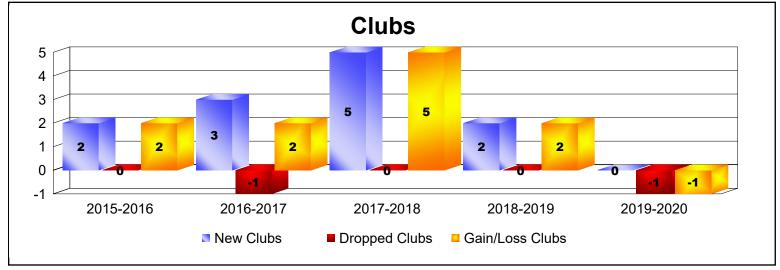
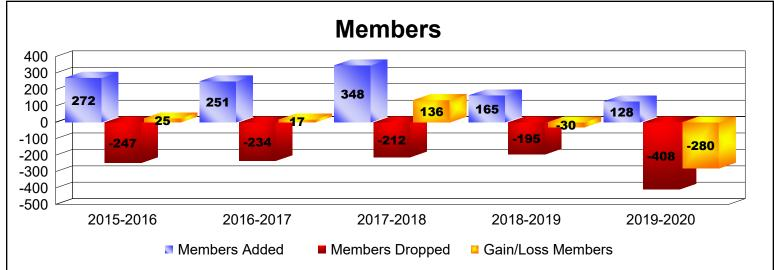
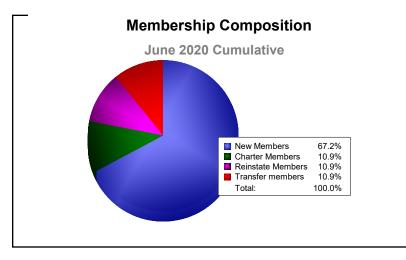
District 310 E

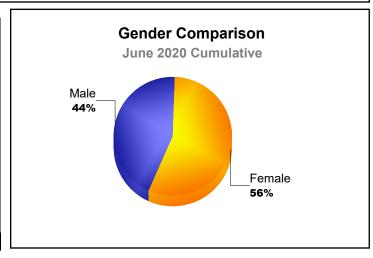
As of June 2020 Cumulative

Year	New Clubs	Dropped Clubs	Gain/ Loss Clubs	New Members	Charter Members	Reinstate Members	Transfer Members	Total Member Added	Total Members Dropped	Gain/ Loss Members
2015-2016	2	0	2	199	44	28	1	272	-247	25
2016-2017	3	-1	2	148	78	22	3	251	-234	17
2017-2018	5	0	5	225	119	1	3	348	-212	136
2018-2019	2	0	2	108	48	6	3	165	-195	-30
2019-2020	0	-1	-1	86	14	14	14	128	-408	-280
Average	2	0	2	153	61	14	5	233	-259	-26









MBR0065 Page 1 of 1 7/7/2020 3:42:50AM